

DataPlus Addon Software



Integrate QuickBooks With Act Premium!

- DataPlus allows data mining QuickBooks in Act faster & more efficiently than within QuickBooks.
- QuickBooks install is not needed for every Act user.
- DataPlus enables you to create/edit Customers –
 Vendors Employees from Act contacts.
- DataPlus provides QuickBooks statistical and historical data in Act fields and view complete transaction data within Act Company & Contact Levels!
- DataPlus enables you to create QuickBooks Quotes –
 Estimates Sales Orders Invoices Purchase Orders for your Sage customers or Vendors from within Act!
- DataPlus enables you to import QuickBooks data into Act Custom Tables & Inventory Items to Act Opportunity Product List!

Configure QuickBooks Push

DataPlus 4.0 Manage Permissions

OB Contact Push

- Customer
- Vendor
- Employee

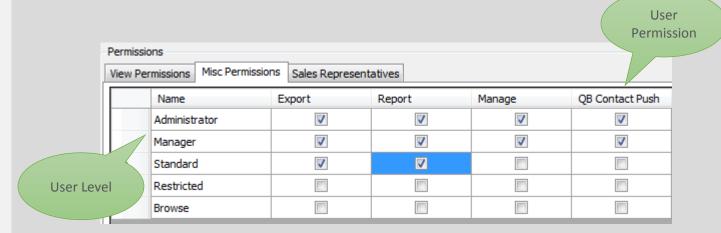
Allows or disallows Act user from creating entity from Act

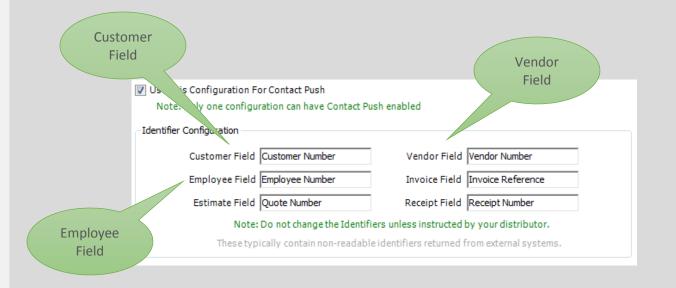
Configuration For Contact Push

Configure identifier field mapping in Act for pushing contacts to QuickBooks

You can also edit Customer, Vendor & Employee from within Act

Configure QuickBooks Push for Customers – Vendors – Employees



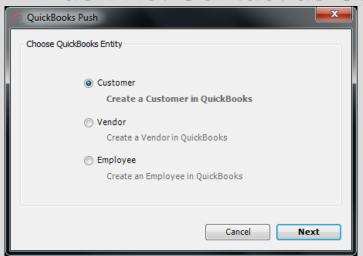


Create/Edit Customer

Eliminate double entry for your contacts saving you time & provide more consistency between QuickBooks and Act.

- Create prospect in Act
- Work your prospect tracking calls, meetings, emails, documents in Act
- Convert prospect to customer then push to QuickBooks from within Act
- When changes are made to Customer in Act, push to edit Customer in QuickBooks

Push Act Contact as Customer to QuickBooks



- Choose QuickBooks Entity
- Customer
- Create a Customer in QuickBooks

When same Customer is pushed again, DataPlus will edit the Customer

Review Push Information

Name	Gabrial Homes	Customer ID	←	1
First Name	Peter	Company	Gabrial Homes	
Last Name	Gabrial	Address 1	A Cheung Limited	
Contact	Peter Gabrial	Address 2	Angela Cheung	Ц
Phone	510 555 5723	Address 3	3818 Bear Rd. West	
Fax	510 555 5733	City	Berkeley	
E-mail		State	CA Zip 94688	

After push, the Customer ID is associated with Act Contact & QuickBooks Customer.

Customer ID 800000DD-1513349715

When you edit contact Customer ID is used to edit associated Customer in QuickBooks.

Customer successfully pushed



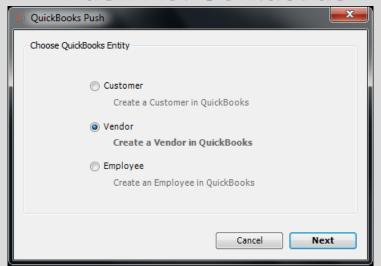
You have successfully created or edited the Customer contact from Act to QuickBooks.

Create/Edit Vendor

Eliminate double entry for your Vendor saving you time & provide more consistency between QuickBooks and Act.

- Create Vendor in Act
- When ready, push
 Vendor contact to
 QuickBooks

Push Act Contact as Vendor to QuickBooks



- Choose QuickBooks Entity
- Vendor
- Create a Vendor in QuickBooks

When same Vendor is pushed again, DataPlus will edit the Vendor

Review Push Information

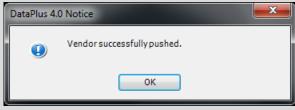
d QuickBooks Ven	dor Push - Insert		X
Review Push Infor	mation		
		Vendor ID	
First Name	Alan	Company	Jackson Homes
Last Name	Jackcon	Address 1	A Cheung Limited
Contact	Alan Jackcon	Address 2	Angela Cheung
Phone	510 555 5723	Address 3	3818 Bear Rd. West
Fax	510 555 5733	City	Berkeley
E-mail		State	CA Zip 94688
			Cancel Push

After push, the Vendor ID is associated with Act Contact & QuickBooks Vendor.

Vendor ID 800000DC-1513347383

When you edit contact Vendor ID is used to edit associated Vendor in QuickBooks.

Vendor successfully pushed



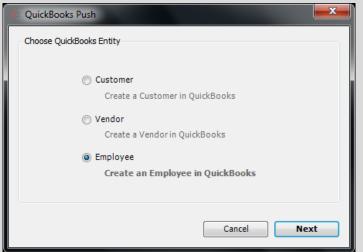
You have successfully created or edited the Vendor from Act to QuickBooks.

Create/Edit Employee

Eliminate double entry for your Vendor saving you time & provide more consistency between QuickBooks and Act.

- Create prospect Employee in Act
- Interview your contact tracking calls, meetings, emails, documents in Act
- Convert contact to Employee then push to QuickBooks from within Act
- When changes are made to Employee in Act, push to edit Employee in QuickBooks

Push Act Contact as Employee to QuickBooks



- Choose QuickBooks Entity
- Employee
- Create a Employee in QuickBooks

When same Employee is pushed again, DataPlus will edit the Employee

Review Push Information

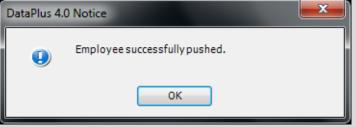
do QuickBooks Emp	oloyee Push - Insert		×									
Review Push Infor	Review Push Information											
		Employee ID										
First Name	Jerry	Address 1	1735 County Road									
Last Name	Springer	Address 2										
Phone	457-8965	Address 3										
Fax		City	Bayshore									
E-mail	Jerry@RockCastle.com	State	CA Zip 94326									
			Cancel Push									

After push, the Employee ID is associated with Act Contact & QuickBooks Employee.

Employee ID 800000DE-1513350513

When you edit contact Employee ID is used to edit associated Employee in QuickBooks.

Employee successfully pushed.



You have successfully created or edited the Employee from Act to QuickBooks.

Contact Information

Primary Act contact data is shared between Customers, Vendors and Employees.

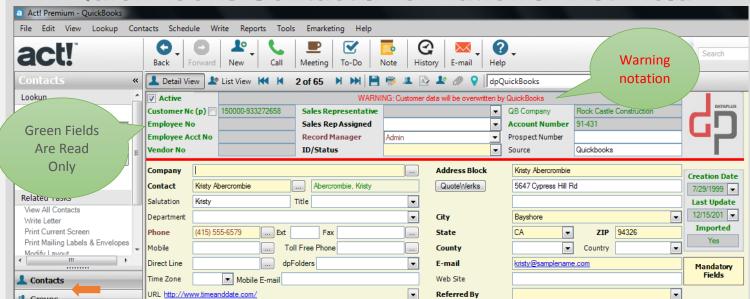
Custom Protected Fields

- Warning
- Inactive
- Customer Number
- Employee Number
- Vendor Number
- Sales Rep
- QuickBooks Company
- QB Creation Date
- QB Last Update

Custom Unprotected Fields

- Direct Line Phone
- Toll Free Phone
- dpFolders
- Time Zone
- Mobile E-mail
- Customer Ref No
- Prospect Number
- Source

QuickBooks Contact Information In Act Field



DataPlus integrates with Act! Premium & uses Field Level permission & Limited Access.

Act Fields:

- Green fields in Act are by default "Read Only" fields for all Act users except Act Administrators.
- Fields can be modified to "No Access" to allow you to protect specific information.
- Most QuickBooks custom fields can be created with first import to your existing database.

Act! Layout

- We provide an Act database for your convenience with all custom fields and layout for Company, Contact, Group & Opportunity levels.
- The layout can also be used as a template for your existing database. All you do is map your fields to layout fields.

Warning notation field lets you know that the current contact information is coming from QuickBooks. QuickBooks wins!

Contact Financial History

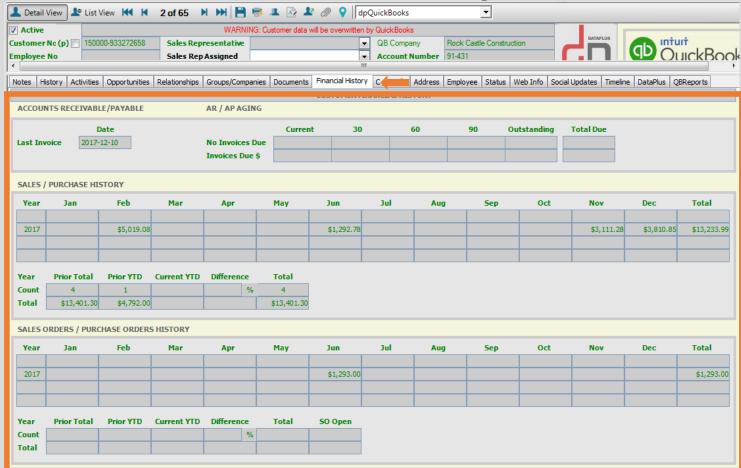
Customer / Vendor / Salesperson

- 4 year Sales History by Month/Year
- Prior Total Count
- Prior Total Sales/PO
- Prior YTD Count
- Prior YTD Sales/PO
- Current YTD Count
- Current YTD Sales/PO
- YTD % Difference
- YTD Sales Difference

Customer / Vendor / Salesperson

- 4 year PO History by Month/Year
- Prior Total Count
- Prior Total SO/CO/QT
- Prior YTD Count
- Prior YTD SO/CO/QT
- Current YTD Count
- Current YTD O/CO/QT
- YTD % Difference
- YTD Sales Difference

QuickBooks Financial History In Act Field



Financial History custom fields are shared between Customer, Vendor and Employees from QuickBooks.

Contact C / V Info

Customer/Vendor Information

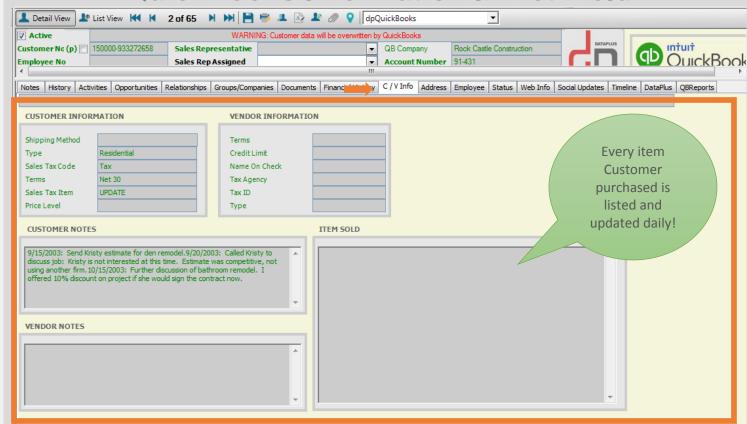
Customer Information

- Shipping Method
- Type
- Sales Tax Code
- Terms
- Sales Tax Item
- Price Level
- Customer Notes
- Items Sold

Vendor Information

- Terms
- Credit Limit
- Name on Check
- Tax Agency
- Tax ID
- Type
- Vendor Notes

QuickBooks Information In Act Field



Item Sold memo field contains every item purchase by Customer. You can create dynamic groups for Customers that purchased or did not purchase specific items.

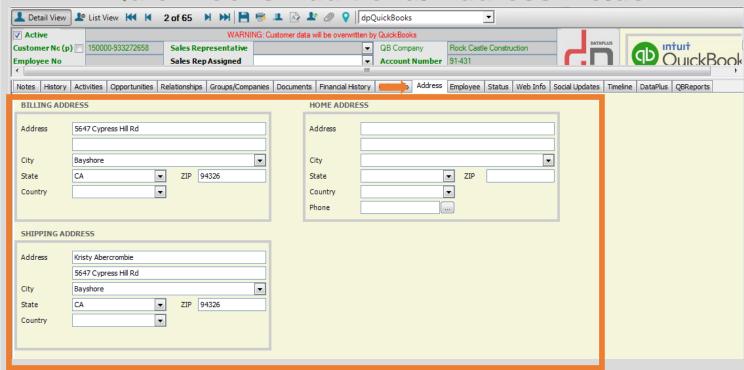
Contact Addresses

Billing Address

Shipping Address

Employee Address

QuickBooks Additional Address Fields

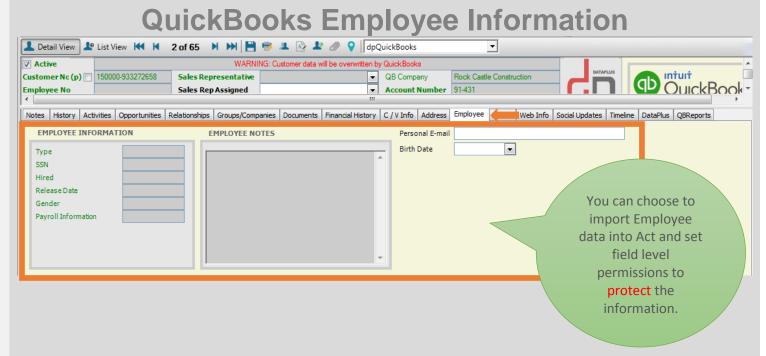


Contact Employee

Employee Information

- Type
- SSN
- Release Date
- Gender
- Payroll Information
- Personal E-mail
- Birth Date

Employee Notes



Because DataPlus uses Act Premium, Employee data can be set to no access by Administrator for User Level, or by specific users.

DataPlus allows you to disable the import of Employee data.

Contact Status QuickBooks ID's

- eCustomerID
- eLocationID
- eEmployeeID
- eVendorID
- eActContactID
- **QBCA Last Import**

DataPlus Help Links

eVendorID

eEmployeeID

eActContacID

QuickBooks Last Import 3/1/2018 8:02 AM

extend act!

DataPlus cloud

QuickBooks / Act Unique IDs Detail View **1** List View **★ 2 of 65 ★ ★ |** WARNING: Customer data will be overwritten by QuickBooks ✓ Active ıntuıt Customer No (p) 150000-933272658 ■ QB Company Rock Castle Construction Sales Representative QD OuickBook **Employee No** Sales Rep Assigned Notes History Activities Opportunities Relationships Groups/Companies Documents Financial History C / V Info Address E Status Web Info Social Updates Timeline DataPlus QBReports Access Level Record Creator Last Meeting Public Create Date 3/1/2018 Last Reach Last Edited by Admin Last Attempt Private Edit Date 3/1/2018 Letter Date Unique ID's are Compare the Com Select Users/Teams Subscribe Last E-mail used to map NAICS Code contact in Sage 50 with Act DATAPLUS QB Sublevel eCustomerID 150000-933272658 contact or Client Portal http://hogandata.com/clients 150000-933272658 eLocation ID company. Help Desk http://helpdesk.hogandata.com eContactID Online Support eContactReferenceID Knowledge Base

http://ACTeStore.com

http://www.swiftpage.com

http://quickbooks.intuit.com/

https://gbo.intuit.com/c1/v66.082/0/login

The eIDs are used for importing data from QuickBooks to the correct contact. These fields should never be duplicated with the exception of eLocationID. eLocationID is used for associating a contact with company in Company level when imported.

Data is updated on a scheduled basis using MS Task Scheduler.

ACTeStore

OuickBooks

OuickBooks Login

Signup for Act! eMarketing

QuickBooks.

ıntuit

Act Product List QuickBooks Item List

Items are imported to Act Product list by Item Type.

Default setting "true"

- Group
- Other Charge
- Inventory Part
- Service

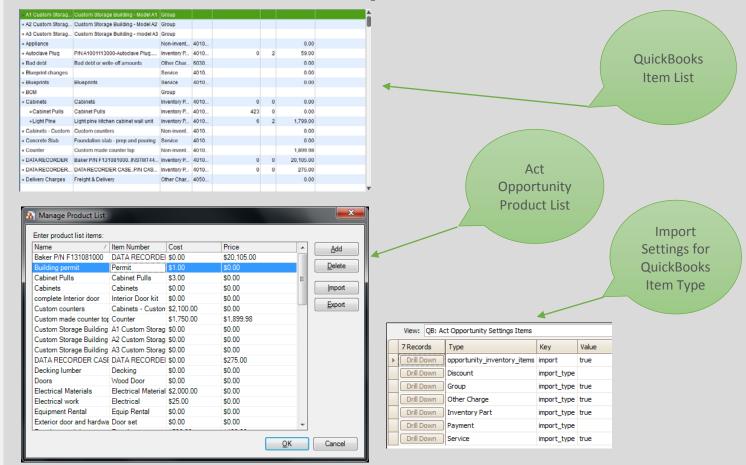
Default setting "false"

- Discount
- Payment

Act Product List

- Name
- Item Number
- Cost
- Price

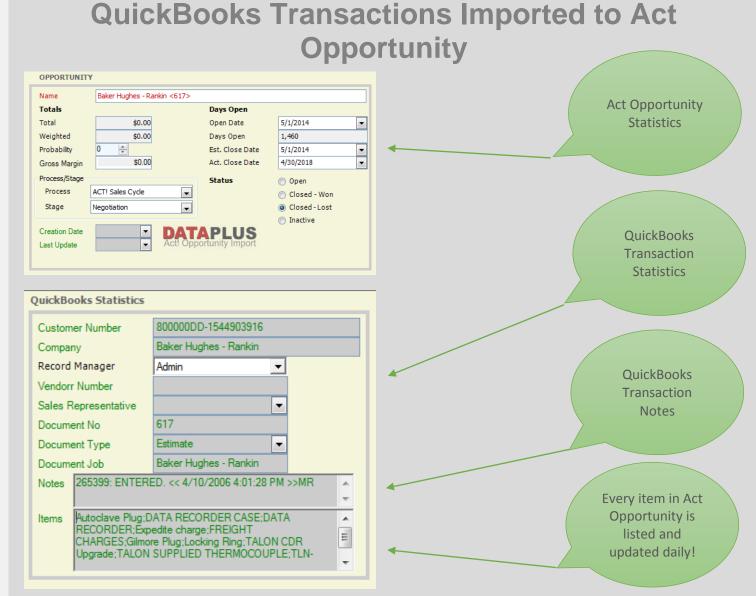
QuickBooks Item List Imported to Act Product List



Act Opportunity Product list mirros QuickBooks Item List, giving you the most current items from QuickBooks and enables you to import by Item Type.

Act Opportunities Custom Protected Act Fields

- Customer Number
- Company
- Vendor Number
- Sales Representative
- Document No
- Document Type
- Document Job
- Notes
- Item List
- eCustomerID
- eDocumentID



Item List memo field contains every item in Act Opportunity. You can create dynamic groups for Opportunities specific items.

QuickBooks Transactions Menu Transaction Menu

DataPlus provides relational transaction menu for Customer, Vendor, Employee & Inventory.

Customer & Vendor relational transactions are available in both Company & Contact Level.

Menu is also available for all transactions & will allow contact lookup from menu item.

Each menu item allows drill down to more details or to related transactions.

QuickBooks Transactions Menu

Company Customer
Customer
Customer Balances
Customer Check
Customer Collections
Customer Credit Memos
Customer Credit Memos Open
Customer Estimate
Customer Invoice
Customer Invoice Open
Customer Invoice Over Due
Customer Items Sold
Customer Items Sold Year Current
Customer Items Sold Year Prior
Customer Payments
Customer Sales Orders
Customer Sales Orders Open
Customer Sales Orders Year Current
Customer Sales Orders Year Prior
Customer Sales Pending
Customer Sales Receipts
Customer Transaction List

Ξ	Inventory Items
	Item
	Item Discount
	Item Group
	Item Inventory Assembly
	Item Inventory Part
	Item Non Inventory Part
	Item Other Charge
	Item Payment
	Item Sales Tax
	Item Sales Tax Group
	Item Service
	Item Subtotal

	Vendor
	Company Vendor
	Vendor
	Vendor Bill
	Vendor Bill Payment
	Vendor Check
	Vendor Credit Card Charge
	Vendor Item Receipt
	Vendor Items
	Vendor Journal Entry
	Vendor Purchase Order
	Vendor Purchase Order Open
	Vendor Transaction List
Ξ	Employee
	Employee
	Employee Payroll Information
Ξ	Jobs
	Job
	Job Estimates
	Job Estimates Open

Company Chart of Accounts
Company Fixed Assets
Company Transactions

QuickBooks Transactions Transaction Menu

DataPlus provides relational transaction menu for Customer, Vendor or Employee.

Customer & Vendor relational transactions are available in both Company & Contact Level.

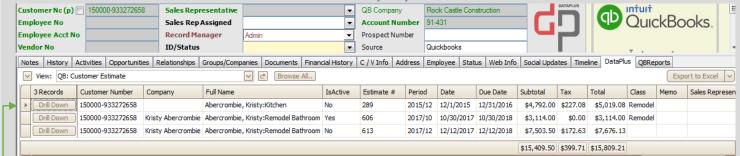
Each menu item allows drill down to more details or to related transactions.

Where relative, columns are totaled.

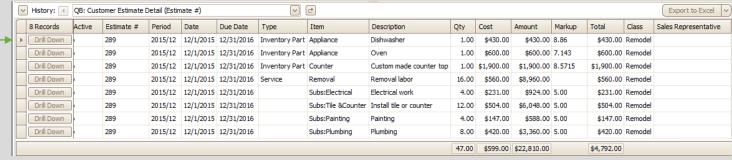
Menu is also available for all transactions & will allow contact lookup from menu item.

QuickBooks Transactions Menu

Relational transactions for contact are displayed in "DataPlus" Tab



Click on "Drill Down" to show Customer Estimate's Detail Estimate line items are displayed



Click on "Drill Down" to show related item

Inventory item.

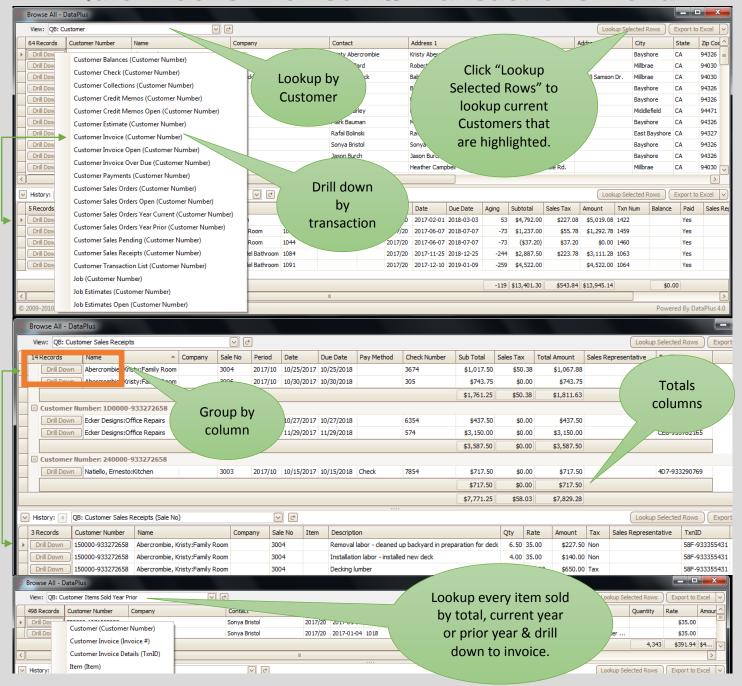
✓ History: ◀ QB: Item (Item)														E	Export to Excel V	
	1 Record	Туре	Item	Description	Subitem of	Parent	Amount	Percent	Account	UM	Assembly	Cost	Purchase Desc	Expense Acct	COGS	Vendor Ni
	Drill Down	Inventory Part	Counter	Custom made counter top	Yes							\$1,750.00	Custom made counter top	320000-933270542		A0000-93

QuickBooks Transactions Browse All Menu Browse All Menu

DataPlus "Browse All" allows you lookup all transactions in QuickBooks then lookup one or multiple Customers or Vendors.

Grid allows you to group by any column enhancing datamining transactions.

QuickBooks Browse All Transactions Menu



QuickBooks Transactions Browse All

Browse All Menu

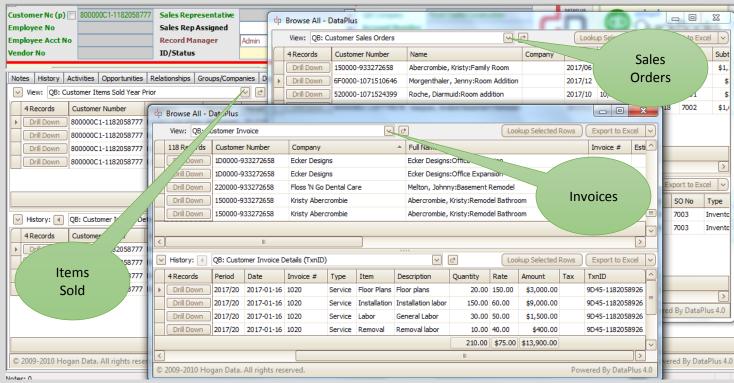
DataPlus allows you to deep dive into multiple instances of "Browse All".

You can have as many "Browse All" instances you need.

DataPlus allows data mining QuickBooks in Act faster & more efficiently than within QuickBooks.

DataPlus provides an all in one solution for your business.

QuickBooks Browse All Transactions Menu



In most ERP accounting programs you perform a lookup by module. Using DataPlus, you lookup Customer, then drill down and deep dive to specific transactional data. Invoices, Quotes, Estimates, Payments etc.

Or you lookup by transaction, then drill down to related transactions, Customer etc.

More DataPlus Addons





























Integrated Software
MS SQL – MySQL – Oracle
SAP – DB2 – Pervasive
FoxPro - MS Access and
more...

Hogan Data – Working For You

Act Certified Consultant – Act Developer
QuoteWerks Partner – QuoteWerks Developer
Sage Software Partner – Sage Software Developer
QuickBooks Partner – QuickBooks Developer







Contact Us - Web Site - About Hogan Data